3-23-7/ PARTS LIST

HOMELITE

XL-123 CHAIN SAW

HOMELITE®

A TEXTOR

PORT CHESTER, N.Y. U.S.A.

XL123 Chain Saw UT-24469 Page 2 of 10

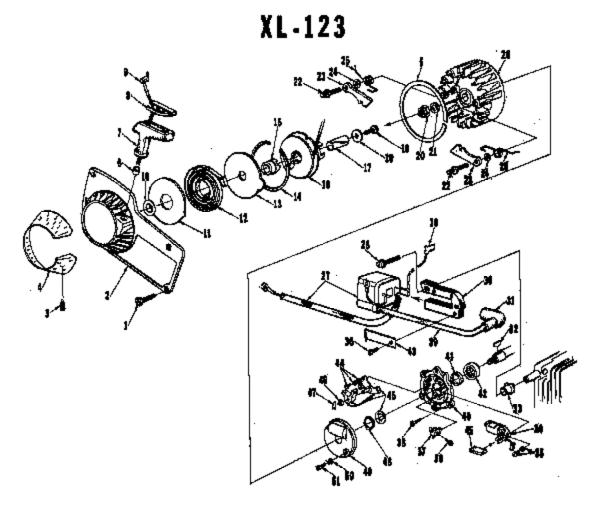
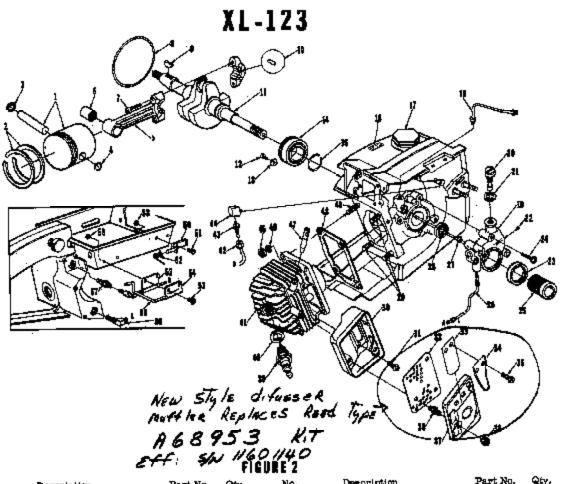


FIGURE 1

Na.	Description	Part No.	Qty.	No.	Description	Part No.	Qty.
1	SCREW-hex, 8-32 x 1/2	80988	4	27	COIL-ignition	84091	1
2	HOUSING-fan	A-87192-A	1	26	SCREW-coil core	64021	2
8	Includes: STUD-drive	87191	4	29	LEAD-ground to switch	A-68939	I
4	SCREEN-fan housing	8 549 I	1	30	CORE-coil	54422	1
5	RING-atr flow	67222	1	31	TERMINAL-spark plug	A-38055	ī
6	BUSHING-starter rope	87177	1	32	KEY-woodruff	75078	1
7	GRIP-starting rope	84155-A	1	33	RETAINER-lead	64301	1
Ė	INSERT-rope retaining	84154-A	I	34	Condenser & Clamp	64088	1
9	ROPE-starter	63869	I	35	SCREW-condenser clamp	55411	2
10	WASHER	67185	1	88	BCREW	84D 9 O	2
11	SHIELD-spring (inner)	63713	1	37	BLOCK-terminal	6408B	1
12	SPRING-rewind	63670	1	38	SCREW-back plate retainer	65321	8
13	SHIELD-spring (outer)	63714	1	38	LEAD-high tension	58986	1
14	RING-shield retaining	63875	1	640	PLATE-back	A-68142	1
15	LCCK-spring	64948	1	41	Includes: SEAL	58688-A	1
16	PULLEY & CUP ASSEMBLY	A-63652-B	1	42	BEARING-roller	67995	1
17	BUSHING-starter post	64374	1	43	CLIP-coll retaining	54423	1
18	WASHER-retaining	63806	ı	44	SCREW-breaker olamp	76421	2
19	SCREW-hex, 10-32 x 1/2	B0849	1	45	POINT-set w/felt	A-64087	1
20	NUT-look, 5/16-24	81112	1	46	Includes: WASHER-post	28028	1
21	WASHER-flat, 5/16	84085-1	1	47	CLTP-post	28008	1
22	STUD-shoulder	63877	2	48	RETAINER-felt	84088	1
23	PAWL-starter	64442	2	48	COVER-breaker box	A-83928	1
24	WASHER-flat	68861	2	50	WASHER-flat #8	84018	2
25	SPRING-starter pawl	58758-2	2	51	SCREW-cover	84085	2
26	ROTOR-magneto	63637	1	*Den	otes new parts		-

XL123 Chain Saw UT-24469 Page 3 of 10



No.	Description	Part No.	Qty.	No.	Description	Part No.	Qty.
* 1	PISTON & PIN	A-68438	1		MUFFLER-resd (complete) Includes:	1-07499 G	1468953
	Includes	86444		50	BODY-muffler	A-67446*1A	1 464 130-2
2	PISTON RING	89438	2	31	SCREW-hex, 13-24 x 1/2	80821	9
3	RING-retaining	75120	1	32	BAFFLE-muffler	£7460	148472
- 4	RING-piston pin retaining	64818	1	-	REED	87394	1
• 5	ROD-connecting	A-68498	Ī	33	STOP-reed	67418-1A	î
e	Includes: BEARING-needle		1	34		80575	•
7	6CREW	80541	2	35	8CRBW-pan, 8-32 x 1/4	61109-2	ື ພາ <i>T</i> າ
≱ B	"O" RING	58765	I	36	NUT-flex (#10-82)	A-07627-13*	168951-1 State 8 68470-1 - NO Shall
9	KEY-woodruff	78076	I	37	CAP-muffler		Seguno-1- No Shield
•10	ROLLER-needle (set of 26)	A-88495	1	38	8TUD-muffler	68108-I	3 6037-
*11	CRANKSHAFT	68730	1	29	SPARK PLUG	63547-8	1
12	SCREW-bearing retainer	59704	2	40	Includes: GASKET	25088	1
18	WASHER-special	82908	2	41	CYLINDER	A-65796-1	1
14	BEARING-ball	68886-#	1	42	LINE-oil (manual)	A-67079	1
15	RING-retaining	58319-A	1	43	FITTING-straight	86868	I
16	DECAL	64144	ī	44	CONNECTOR-elbow	31734	1
17	CAP-fuel filler	A-85283-A	ī	4.6	NUT-hex, 1/4-28	81085-2	4
18	Ling-oil (auto. upper)	A-63919	ī	46	WASHER-Jock, 1/4	83009	4
19	PUMP-automatic oil	A-87023	ī	47	PIN-compression release	A67482	1
13	Includes:	21701080	-	48	GASKET-cylinder	65829	1
-	SCREW-pam	64102-A	1	49	STUD-cylinder (long)	69869	1
20	GASKET	89736	1	50	PIVOT PIN & BRACKET	A-64656-2	1
31		80918	2	51	BCREW-can, 8-32 x 8/8	80871	4
32	9CREW-pan, 4-40 x 1/4	84393	ij	52	SPRING-relief valve	64653	1
23	BEAL-felt	80588	8	88	CLAMP-oil	86949-2	ī
24	SCREW-pan, 8-32 x 7/8		ī	54	CLAMP-lever	84855-2	1
25	WORM-oll pump	69326	•		LEVER-relief valve	84884-B	ī
26	LINE-oil (auto. lower)	A-63947	T.	55 56	FLITER-oil	A-64741	1
27	"O" BENG	69074	1		VALVE-check	A-85948	ī
28	SEAL	58308-A	1	57		81126	Ã
29	BTUD-cylinder (short)	6 687 I	8	56	NUT-flexlock, 6-32	01123	•

^{*} Denotes new parts

XL123 Chain Saw UT-24469 Page 4 of 10

XL-123

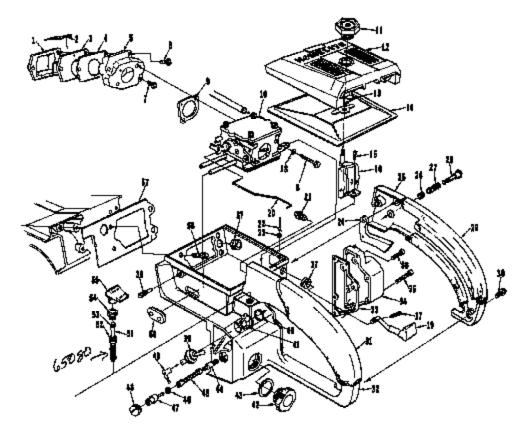
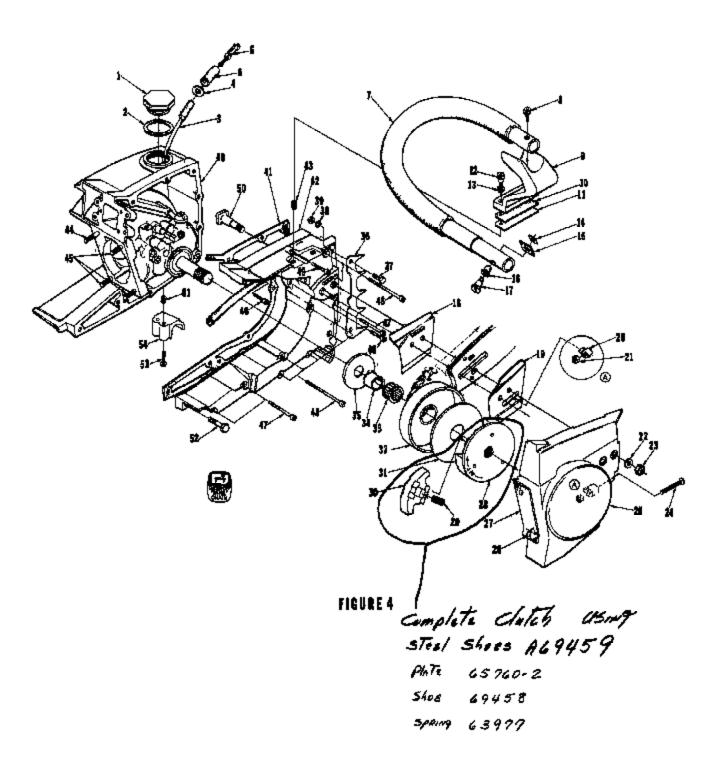


FIGURE 3

No.	Description	Part No.	Qty,	No.	Description	Part No.	Qty,
1	RETAINER-reed valve	64959-A	1	+32	HANDLE-throttle	A-68483	1
2	REED-valve	69676-B	4		Includes		
8	BEAT-reed valve	84252-A	1		RIVET-accordian (not shown)	66888	4
4	GASKET-reed valve seat	64286	1	33	GARKET-oil tank	67265	1
5	MANIFOLD-intake	A-87502-A	1	84	COVER-oil tank	A-68120	1
6	Includes: SCREW-pan, 8-32 x 1-1/4	82174	2		Includes: PLUC-pips (not shown)		1
7	SCREW-pan, 8-32 x 1	92173	1	35	SCREW-fil, 8-32 x 1-6/8	82155	3
8	SCREW-hex, 10-39 x 1-7/8	82179	2	36	SCREW-fil, 8-82 x 5/4	82168	3
9	GARKET-carburstor	67631	1	PΕ	GROMMET	64562	2
*10	CARBURETOR (SDC-92)	A-68492	1	38	SCREW-idle adjustment	65522	1
11	NUT-cover mounting	A- 8 7627	I	38	SWITCH	A-63936	1
12	COVER-air filter	63183-4	1	40	Includes: NUT	73084-A1	1
13	RDQ-retaining	58318-A	1	41	PLATE-"On-Of"	89910	1
14	FILTER ELEMENT-air	A-63856-A	1	42	CAP-oil (vented)	A-65284-A	1
15	SCREW-hex, 12-24 x 1/2	\$0 \$2 1	1	48	Includes: "O' RING	65133	1,
* 10	BRACKET-sir filter cover	A-68068	1		VALVE-vent (not shown)	63718	1
17	PIN-cotter	88324	1	44	FILTER-oil (manual)	A-84293	1
16	WASHER-lock, #10	83046	2	45	LINE-flexible onl	64356	1
19	ROD-choke	87090-1	1	46	GASKET	68786	1
20	ROD-throttle	638 98- 1A	1	47	FITTING-check valve	A-63926	1
21	BOOT-throttle rod	87834	1	48	SCREW-set	83113	I
22	PIN-cotter	88301	1	49	LEAD-ground	A-63939	1
28	WASHER-felt	63290	1	60	GROMMET-"H1-Lo"	68858	1
24	TRIGGER-throttle	63212-A	1	51	PLUNGER-oil pump	A-88081-A	I
#2 5	COVER-throttle handle	69598-5	1	52	Includes: "O' RING	66406	1
28	BUSHING-throttle lock	64646	1	53	"O' RING	09074	I
27	SPRING-throttle look	84877	1	54	NUT-plunger	85082	1
26	PIN-throttle look	86592	1	86	BUTTON-oil pump	67386	1
*29	GRIP-throttle handle cover	68467	1	56	SCREW-bex, 12-24 x 6/8	80676	4
30	SCREW-pan, 6-32 x 1/2	60660	2	57	GASKET-throffle handle	64267	1
*31	GRIP-throffle handle	68466	1		Denotes new parts		

XL123 Chain Saw UT-24469 Page 5 of 10

XL-123



XL123 Chain Saw UT-24469 Page 6 of 10

XL-123

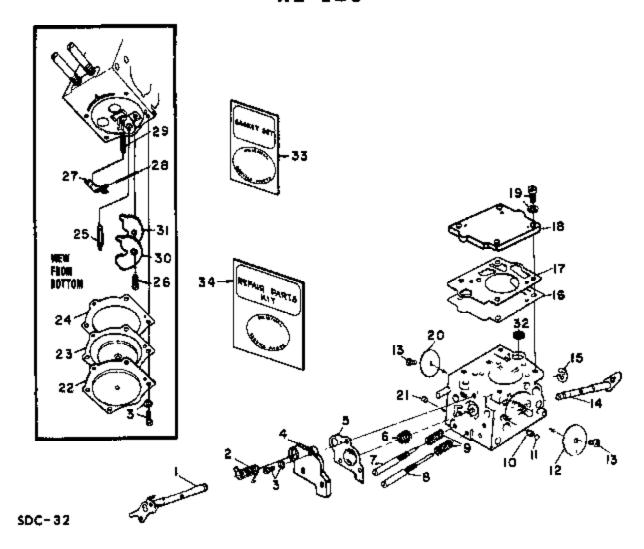
No.	Description	Part No.	Qty.	N¢.	Description	Part No.	Qty.
1	CAP-fuel filler	A-65268-A	ī	+38	SPROOKET & DRUM-3/8 pitch, 7 tooth	A-68468	1
2	Includes: GASKET	56957	1		SPROCKET & DRUM-See Note 1 (optional)	A-64908	1
3	LENE-fuel	B\$544	í		DRUM & HUB-optional (eplined)	A-65968	1
4	WASHER	64182	1		SPROCKET-3/8 pitch, 7 tooth (splined)		
5	FILTER-fuel	A-63920	1		optional	OM68210	1
В	Includes: FILTER-felt	64083-1	1	33	BBARING-oage	84124	1
47	HANDLE BAR-flush cut	A-68218-1	1	24	RACE-inner	65985	1
8	SCREW-EGG., 10-32 x 1	82169	1	88	WASHER-thrust (upner)	68833-1	1
* B	BRACKET-handle ber	A-68341	1	3-8	BUMPER-appled	A-84722	1
10	PAD-bracket	64610	1	37	Includes: SCREW-hax, 12-24 x 8/8	80678	2
11	PLATS-bandle bar bracket	86586	1	38	WASKER-look, #12	83068	2
*12	BCRRW-eboulder	88338	8	39	NUT-hem, 12-94	81088	2
13	QROMMET-handle bar bracket	84474	2	*44	CRANKCASE & TANK	A-68489	1
14	PLATE-handle bar	85870	1		Includes: FIN-dowel (not shown)	71430	2.
*IB	PAD-handle bar	66394	1		FIN-dowel (not shown)	85385	2
16	GROMMET-handle bar	85122	1		BEAL-(see fig. 2, Index #28)	58308-A	1
417	SCREW-shoulder	86999	1	41	GASKET-fuel tank	4-8688	1
1B	PLATE-guide bar (mner)	67800	1	42	COVER-fuel tank	A-88040	1
18	PLATE-guide bar (outer)	87299	i		Includes: (not shown)		
20	Pin-bar adjusting	86766-1	1		GASKET-check valve	68338	1
21	MUT- 100k, 10-32	61211	1		OAP-sheck valve	58339	1
22	WASHER-flat, 5/16	84032	2	43	INSERT-taplook	72489	9
23	NOT-bex, 5/10-18	81198	2	44	STUD-cylinder (long)	63868	1
24	SCREW-guide bar adjusting	65944	í	46	STVD-cylinder (short)	55871	3
25	COVER-drivecase	A-64620-I	1	46	SCREW-61, 6-32 × 15/16	82181	2
25	Includes: RIVET-ovel bead	85081	£	47	SCREW-fil, 6-32 x 1-7/8	82164	8
27	SHIRLD-sawfust	64618	1	48	SCREW-fil, 6-33 x 2-2/16	62165	9
28	PLATE-clutch	64904-1	1	49	BCREW-fil, 8-32 x I-1/4	62152	1
29	BPRING-clutch	65842	3	50	BOLT-guide bar	67199	2
30	SHOE-clutch	64869-8	9	BI	INSER T-taplook	72466	2
31	COVER-elutoh	63671	1	52	8CREW-hex, 12-34 x 7/8	60691	í
	•			53	SCREW-pen, 10-32 x 8/8	80572	2
*	Denotes new parts			56	STOP-bandie bar	67606-2	1

Note I - Sprocket & Drum A-84808 requires the use of one (1) 62880 Thrust Washer, one (1) 63890 Immer Race and one (1) 64383 Needle Bearing for proper assembly.



XL123 Chain Saw UT-24469 Page 7 of 10

XL-123



A-68492

No.	Description	Part No.	Qty.	No. Description		Part No.	Qtý.
1	THROTTLE SHAFT ASSEMBLY	64225	1	IB	SOREW-fuel pump gover	84894	4
2	SPRING-throttle return	167006	1	20	VALVE-throttle	87700	1
3	SCREW ASSEMBLY	84888	7	21	PLUG-limiting	64892	1
4	COVER-accelerator pump	87187	1	22	COVER-metering disphragm	64224	1
- 6	DIAPHRACM-accelerator pump	167188	1	23	METERING DIAPHRAGM ASSEMBLY	184235	1
В	SPRING-accelerator pump	284240	I	24	GASKET-metering disphragm	†8 423 1	1
7	NEEDLE-idle	‡84 241	1	25	VALVE-inlet needle	‡B 42 29	1
å	NEEDLE-high apage	164242	í	28	SCREW-metering lever pine	164B8B	1
8	SPRING-needle adjusting	164236	2	27	LEVER-metering	184246	1
10	SPRING-choke friction	184238	1	28	PIN-metering lever	184244	1
11	BALL-choke frintion	180061	1	29	SPRING-metering layer	184237	1
12	VALVE-choke	84228	1	48 0	PLATE-circuit	<u> 168780</u>	1
13	8CR.EW-valve	164 8 93	2	*31	GABKET-circuit	†88781	1
14	CHOKE SHAFT ASSEMBLY	67109	1	32	SCREEN-fuel inlet	‡8424 3	1
15	RDG-throttle shaft retaining	84221	1	33	GASKET BET	\$6701B	1
16	DIAPHRAGM-fuel pump	164233	1	34	REPAIR KIT	87197	1
17	GASKET-fuel pump	†6700B	1		REPAIR KIT-check valve	86366	1
18	COVER-fuel pump	67002	1		Contained in gasket assortment		

^{*} Denotes new parts

[‡] Contained in repair kit index no. 84

XL123 Chain Saw UT-24469 Page 8 of 10

XL-123

Tools

A-23937-B	WRENCH-combination
22820-5	COLLAR-bearing installation (bearing to shaft)
22828	PLIERS-retaining ring
23136-1	SLEEVE-bearing & shaft installation
23528	WRENCH-socket sorew (connecting rod)
23756	PLUG-needle bearing (connecting rod)
23759	SLEEVE-seal protection (back plate)
23846-2	ANVIL-roller bearing disassembly
A-23984	SPANNER-clutch
A-23949	TOOL-piston pin removal
A-23960	BRACKET-rotor removal
23972	SLEEVE-seal installation
24006-2	PLATE-shaft alignment
A-24051	JACKSCREW-(bearing to shaft to orankoase)
24054	PLUG-seal assembly (crankcase)
24055	PLUG-bearing & seal assembly (back plate)
A-24067	BEARING REMOVER-(back plate)
24 076	SLEEVE-seal protecting (crankcase side)
A-24138	REAMER-compression release
242 30	DRIVER-hand, pozidriv
24173	DRIVER-check valve installation
24304	BIT-pozidriv #2
23987	SHIM-plastic (magneto air gap)

Accessories

A-68074	SPARK ARRESTER-(reed muffler)
65543-1	HEAT EXCHANGER
A-24267-A	KIT-starter rope
A-24450	KIT-guide bar plate
A-24273	KIT-ignition

PAINT

22772	SPHAY	CAN-black
23475	SPRAY	CAN-red

XL123 Chain Saw UT-24469 Page 9 of 10

NUMERICAL

XL-123

PARTS LIST

Part No.	Description	Qty,	Part No.	Description	Qty.	Part No.	Description	Qty.	Part No.	Description	Qty.
22772	Spray Can-black	1	83866-B	Bearing-ball	1	64688	Sorew	1	67584	Boot	1
22820-5	Collar	1	68668	Stud-oglander	1	64689	Screw Assembly	7	87700	Valve-throttle	1
23628	Pliera	1	63669	Rope-starter	í	64692	Plug-limiting	1	A-87888-C	Muffler-reed	1
23120-1	Sleeve	1	63870	Boring-rewind		64693	Borew-Valve	2	A-88040	Cover-fusi tank Bracket	1
23475	Spray Can-red	1	63875	Hang	1 2	84894 A-64722	Borew	4	*A-88068 A-88061-A	Plunger	7
28528	Wreach	1	63877	Stud-shoulder Rod-throffle	1	A-6474I	Bumper-spiked Filter-oil	1	A-88094	Spark Arrester	1
23759 23759	Plug Siseve	1	4390B	Washer	2	04818	Ring	ī	BB103-1	Stud-muffler	3
23788 23846-2	Anvi	i	63910	Plate-"On-Off	_	64863	Grommet	2	A-66120	Cover-onl tank	1
A-28984	Bonner-glutch	1	A-83919	Lane-oi[1	64204-1	Plate-olutob	1	*A-68142	Plate-back	1
A-23939-B	Wrench	1	A-88920	Filter-filel	1	A-64908	Sprocket & Drum		OM88210	Sprooket	1
A-23969	Tool	1	A-83928	Cover	1	64948	Lock-spring	1	A-66215-1	Handle Bar	1
A-28960	Bracket	1	A-83938	Fitting	1	65082	Nut-plunger	1	*69928 *68339	Borew-shoulder Borew-shoulder	2 1
23972	Sleave	1	A-63999	Switch Lead	1 1	65122 65133	Qrommet "O" Ring	1	*A-68341	Bracket	1
23957 24006-2	Shim-plastic Plate	1	A-63939 A-63947	Ling-oil	1	A-85263-A	Cap-fuel filler	1	*68894	Pad-handle bar	i
A-24D51	Jackscraw	ì	A-63952-B	Pulley & Cup	ī	A-85284-A	Oap-oil (vented)	í	*A-88428	Pieton & Pio	ī
24054	Piug	ī	A-68988-A	Filter Elemen	_	85321	Screw	5	*A-68439	Crankoase & Tank	1
24055	Plug	ī	640B1	Borsw	2	R5984-A	Gesket-fuel tank	1	*A-68465	Sprocket & Drum	1
A-24057	Bearing Remover	1	64083-I	Filter-felt	1	86865	Pin-dowel	2	*68466	Grip	1
2407B	Meses	1	84085	Borew-cover	2	84388	Repair Kit	I	48 848 7	Grip	1
A-24188	Reamer	1	84088	Occidence	1	65491	Boreen	1	*A-68463	Randle-Chrottle	I
24173	Driver	1	A-64087	Point	1	B5522	Borew	1	*A-68492 *A-6849B	Carburetor Roller-paedia	1
24290	Driver	1 1	64068 64089	Block Retainer-feit	1	85543-1 85586	Heat Exchanger Plate	ī	*A-68498	Rod-connecting	1
A-24287-A A-24273	Kit-starter rope Kit-ignition	I	8409D	Screw-terms	-	65522	Pin	ī	*68730	Crankshaft	ī
24304	Bit-posidriv #2	ī	64091	Cost-sgostson	1	66670	Plete-handle bar	î	*68780	Plate-circuit	1
A-24450	Kit-guide bar plate	_	64102-A	Serven-cam	1	05696	Pitting-straight	1	*B\$7\$1	Gasket-orrout	1
£5038	Gasket	í	64124	Bearing-cage	1	85788-I	Pro-bar	1	71430	Pun-dowel	2
28008	Chp-post	I	64144	Decal	1	4 A-85 785-1	Oylinder	1	72094-A		1
28028	Washer-post	1	84164-A	Insert	1	85829	Quaket-cylinder	1	72489	lnsert-taplook	В
31734	Connector-elbow	1	84185-A	Grip-rope	1	65842	Spring-clutch Ravet-accordian	9	75078 76120	Key-weedruff Ring-retaining	1
A-83056	Terminal	I I	64168 64221	Washer Rung	1	65889 85944	Rores	1	78421	Sorew-olamp	2
54422 54423	Core-corl	í	64224	Cover	i	A-85948	Valve-check	ī		NG PARTS	-
55411	Borew-clamp	2	64226	Shaft	ī	68949-3	Clamp-oil	î	80541	8-82 x 1/2	2
55871	Btud-cylipder	ā	64226	Valve-choke	1	65985	Race-mour	1	80680	8-82 x 1/2	2
5630B-A	Ses[1	64226	Valve-needle	1	A-85988	Drum & Hub	1	8058a	6-32 x 7/8	8
58219-A	Ring-retaining	2	64231	Gesket	1	67000-1	Rod-choke	1	80571	6-32 x 3/8	4
5833S	Gasket-valva	1	64233	Diaphregu	1	67002	Cover	1	80572	10-32 x 5/8	2
56338	Cap-valve	1	64235	Disphragen	1	87008 87008	Spring Gasket	1	80575 80848	6-32 x 1/4 10-52 x 1/2	1
58406	"O' Ring	I Ī	64236 64237	Spring-needle Spring	1	67010	Gasket Set	i	80878	12-24 x 5/8	8
58686-A 88758-2	Seal Spring	12	64338	Spring	i	A-87023	Pump	î	80821	12-24 % 1/2	i
+5878 5	"O' Ripg	1	64240	Spring	ī	A-61018	Line-oil	ī	60891	12-24 x 7/8	1
58833-1	Washer-thrust	ī	64241	Needla-idle	1	67109	Choke Shaft	1	80919	4-40 x 1/4	2
88881	Washer-flat	2	84242	Needle	1	67179	Bushing	I	60968	8-82 x 1/2	4
58858	Grommet	1	84249	Sorem.	1	67185	Washer	1	81085-2	Nut-1/4-28	4
58957	Qaaket	1	64244	ъп	1	67187	Oover	1	91068	Nut-12-24	2
58866	Lead	1	64246	Lever	1	67188	Diaphragm	1	91109-E	Nut-10-92 Nut-5/18-24	9 1
59074	"O" Ring	2	84252-A		1 1	69181 A-67192-A	Stud-drive	4	61112 81120	Nut-6-82	4
594,30	Pieton Ring	2 I	64253-A 64266	Retamer Gasket	1	8-67192-A 87183	Hokeing-fan Bolt-guidebar	5	81126	Nut-6/18-18	2
59 57 I 596 7 B - JB	Plog-pupe Reed-valv∉	4	64287	Gasket	i	67187	Repair Kit	1	81211	Nut-10-32	ī
59976-E	Raed-VMV#	2	A-84298	Filter-oil	í	67222	Ring-air flow	1	82126	10-82 x 1	ī
59736	Qaskst	1	64301	Retainer-lead	_	67265	Gaskst-oil tank	1	62151	8-32 x 16/16	2
8D061	Ball-oboke	1	94356	Line	1	87299	Piato-(outer)	1	82152	8-32 x I-1/4	1
82119	8246W-88¢	1	64374	Bushing	1	67300	Plate-(ioner)	1	82153	8-32 x 1-5/6	8
89189-4	Cover-sur filter	1	64282	Beel-felt	í	67366	Button	1	82154	8-82 x 1-7/8	3
	Trigger-throttle	1	64442	Pawl-starter	2	67394	Reed-muffler	1	82155 8 2 156	8-32 x 2-3/16 8-32 x 3/4	3
68228	Worm-oil pump	1	84474	Grommet Shannalutah	3	67895 67406	Bearing-roller Bearing-needle	1	82106 82179	8-32 x 1	1
63290	Wasber-felt	1	64569-3 64610	Shos-clutch Pad-bracket	1		Stop-reed	1	82174	8-82 x 1-1/4	2
68544 83547-8	Lane-fue) Spark Plug	1	64618	Bhield	1		Body-muffler	i	82199	10-32 x 1-7/8	2
*89599-5	Cover	1	A-64620-1	Corpr	ī	87450	Baffle-muffler	ī	83008	Washer-1/4	4
B2606	Washer-retaining	i	64646	Eusping	ī	A-87482	Ри	1	83046	Washer-#10	2
63637	Rotor	1	04659	Bprun g	1	A-67502-A	Manifold-intake	1	83056	Washer-#12	2
83871	Cover-clutch	1	848 54-1 3	Lever	1		Cap-muffler	1	84018	Washer-#8	2
63713	Sitted d-abiting	1	64655-2	Clamp-lever	1	67506-2	Stop-handle bar	1	84032	Washer-5/16	2
63714	alreig-straß	1	A-64686-2	Pivot Pin	1	A-67627	Nut Gasket	1 1	84085-1 8508I	Washer-5/16 Rivet-oval head	1 2
63716	Valve-vent	1	04677	ghting	1	67631	ARPLE!	-	86301	Pin-cotter	1
			* Denotes	oew parts					86224	Pin-cotter	ī

XL123 Chain Saw UT-24469 Page 10 of 10



PRINTED IN U.S.A. E1078 OX