
PART NO. 24983 REV. 2 Printed In U.S.A. Price .35

PARTS LIST

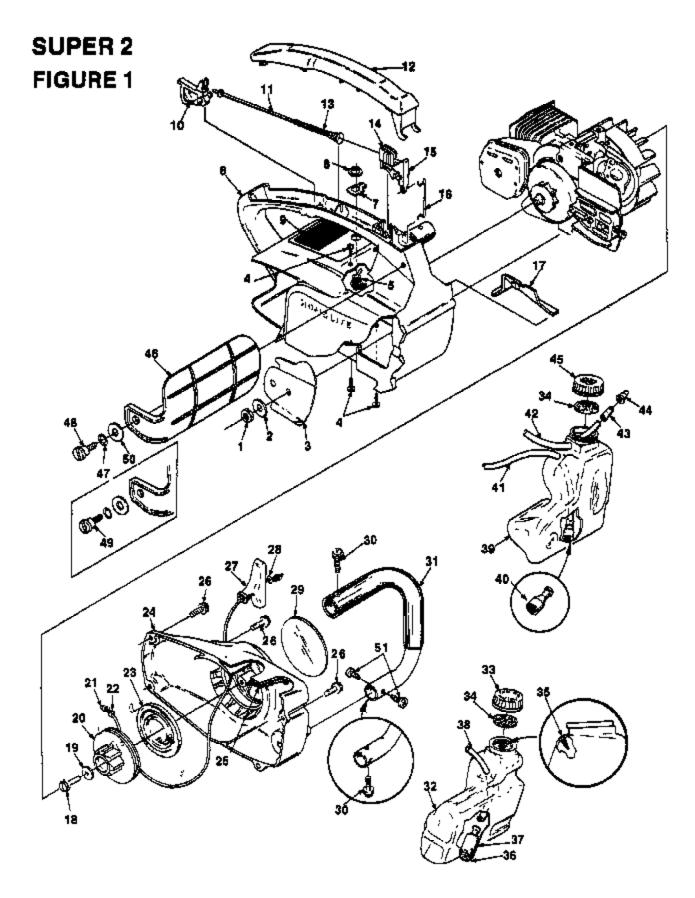
HOMELITE® Super 2



Automatic Oiling CHAIN SAW



Homalite Division of Textron Inc.



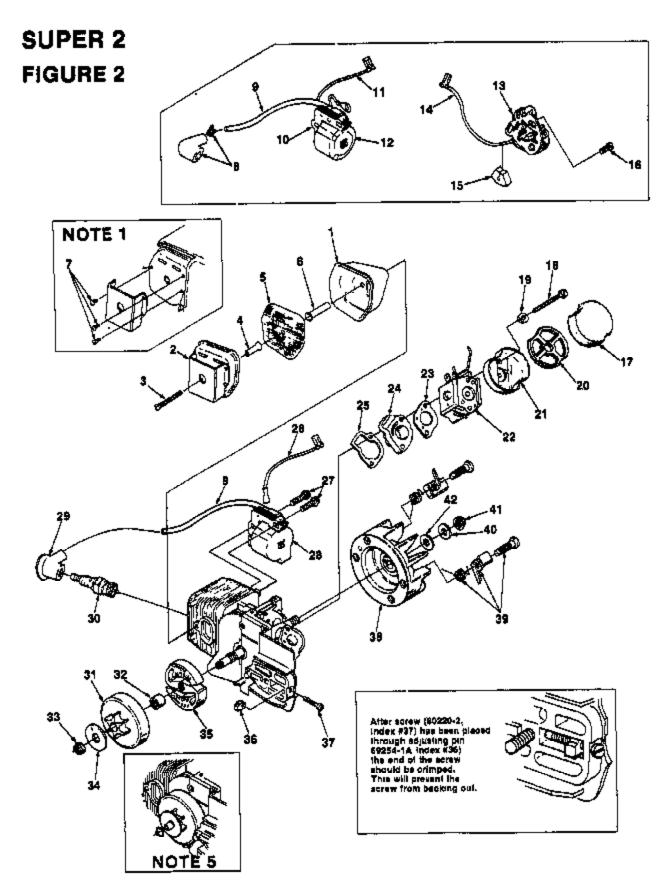
:

-

SUPER 2 FIGURE 1

. NO		PART NO.	άτγ.	NO.		PART NO.	OTY.
1	NUT- Guide bar 1/4-28	81065-2	1	35	VALVE- Check (duck bill)	69451	1
2	WASHER- Flat	69309-A	1	36	FILTER- Fuel	A-68923	1
. 3	PLATE- Guide bar	69360-1	1		includes:		
4	SCREW- Pan hd., 10-24 x 1/2	05620	4	37	ELEMENT- Fall	64083	1
5	SWITCH- Stop (grounding)	A-63936	1	38	LINE+ Fuel 7 1/4"	70810-2	91
	(noludes:			39	TANK- OII	A-70895-A	1
e	NUT- Hex	72084-A	1 1		Includes:		
7	PLATE- "On-Off"	70834	1	40	Filter- Oii	A-68583	1
8	HOUSING- Engine	A-89882-B	1	41	LINE- OII 6"	70309-2	4 1
	Includes:			42	LINE- Pressure	A-69356-B	1 1
8	PLATE- Starting instruction	70835	1		includes:		
10	TRIGGER- Rear	59106-A	1	43	CONNECTOR- DI	69559-B	F 1
11	ROD- Throttle	A-59135	1	44	VALVE- Check (duck bill)	69451	1
12	COVER- Handle	69140-A	1	- 45	CAP- Tenk (oll) (black)		
13	SPRING: Throitis rod	89249	1		(Note 1)	A-70 39 8-E	91
14	TRIGGER- Front	89105	1		includes:		
15	LEVER- Throttle	59107	1		GASKET- Fuel filter cap		
16	ROD- Throttle (front)	69265-C	: 1		(Note 2) (See 34)	94838-4	•
17	COVER- Atr filler	89253	1	48	GUARD- Hand (Note 3)	A-70795-E	1
18	SCREW- Hex washer hd.				Includee:		
	10-32 x 6/8 (Magnesium Housing)	80704	1	47	WASHER- Curved spring	96694	1
	SCREW- Thread forming			40	SCREW- Should'ar salf lapping		
	13/84 x .750 (Plastic housing)	94585	1		(10-32) (Magnesium housing)	95713	1
19	WASHER- Flat (Magnesium housing)	63606-1	1	49	SCREW- Shoulder		
	WABHER- (Plastic housing)	94062	1		#10 thread forming (Pleatic hous	ing) 95714	1
20	PULLEY-Starter	69158-A	1	50	WASHER- Flat	99102	۱
	PULLEY- Starter (alternate)	94562-A	1	51	SCREW- Pan hd.,		
21	ROPE- Starter #4, 34" long includes:	A-93874-A	ſ		#8 x 1/2 (Plastic housing)	82348	2
22	WASHER- Nylon	\$3662	1				
23	SPRING- Rewind	89217	÷				
24	HOUSING- Rewind Blatter	00217	'				
£4	Pleatic housing)	A-94241	1	NQ	TE 1: Tanks with internal threads req and A-70446 oil cap, if internal th	uire A-70445 P	
	HOUSING- Rewind starter		'		order new external threaded to		
	(Magnesium housing)	A-69540	1				
	[ncludes:		'		TE 2: Use 70826 Gasket in A-70893		
26	FILTER- Fuel tank válve	68443	1	ΝŲ	thread caps. Use \$6685 gasket		
26	SCREW- Hex 10-32 x 5/5	80704	à		threads.		
27	GRIP- Starter rope	70211	1				
28	WASHER- Flat.	64025	1	NO	TE 2: For units with steel handguard,	reculted 70726	belle-
		70240	i		ville wesher and 70748 specer, i	0672 ecrew 10-	12 x 5/8
29 30	DECAL- Super 2 SCREW- Pan washer hd.	79240	L		(magnesium housing).		
39U		82239	2				
~ *	10-32 x 5/8 (Magnesium housing)	A-70218-A	1				
31	HANDLE BAR (Magnesium housing) HANDLE BAR (Plastic housing)	A-94971	T				
1		A-70699-A	-				
32	TANK- Fuel Includes:	A-/ 9033-A					
33	CAP- Tank fuel (red)						
	(Note 1)	A-70894-8	1				
	includes:						
84	GASKET- Fue) filler cap						
	(Note 2)	94836-A	1				

.



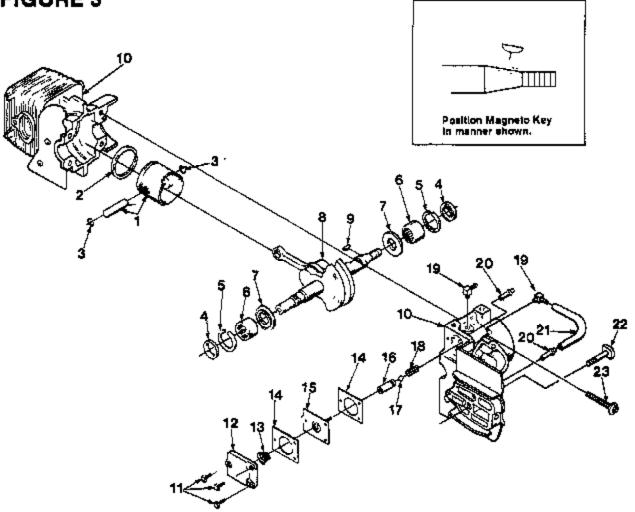
SUPER 2 FIGURE 2

NO	DESCRIPTION	PART NO. Q	TY.
1	MUFFLER	A-84051-8	\$
	Includes		
2	CAP- Muffler (w/shield)		
	(Note 1)	A-95428	1
	SPARK ARRESTOR	A-84139	1
	Includes		
з	SCREW	82320	1
4	SPACER- (Short)	93889	1
5	SCREEN- Spark arrestor	D-83991	1
6	SPACER- (Long)	83980	1
7	SCREW-4 a 250 (Note 1)	2342	3
8	TERMINAL- Spark plug	A-33065	ĩ
9	LEAD- High tansion (Note 2)	89325	Í.
10	CORE- Corl (Point ignition)	69324	i
15	LEAD- Stop switch		-
	(Point ignition)	A-96061	1
12	COIL- Ignition (Point ignition)	69323	i
	RETAINER- Coli (not shown)		·
	(Point ignition)	69325	1
13	POINT SET- Breaker		•
	(point ignition)	A-69336	1
	includes		•
14	LEAD- Electrical	70249	1
15	SEAL- Lead (point ignition)	69247	÷
16	SCREW- Point set		•
	(point ignition)	88026	2
17	FILTER- AI	68141	Ŧ
18		44	
	10-88 x 2 1/4	80481	2
19	WASHER- Look #10	83008-1	2
20		89457	ĩ
21		59145	1
22		A-84648-A	Ť
	CARBURETOR- Zama (C2S-H5)	A-98481	1
23	GASKET- Carburetor	85018	ŕ
24	MANIFOLD- Inteke	A-89373-A	ŕ
26		69143	÷.
28	LEAD- Ground (solid state)	A-84721	ά
27	SCREW- Hex w/washer		•
	(8-32 x 3/4)	82245	2
	An an U al al	~~~~	•

NO. 28		PART NO.	αтү.		
20	MODULE- Ignition (solid state) Includes	94711	1		
	LEAD- High tension (see index #8	8) 88328	1		
29	TERMINAL- Spark plug				
	(solid state) (Note 3)		1		
30	SPARK PLUG- Champion DJ-7J	88618-S	1		
31	SPROCKET & DRUM (Standard)				
	(6 footh 37 and 375 chain)	A-70221-C	1		
	íncludes				
32	BEARING- Needle	88512	1		
33	NUT- Looking				
	6/16 - 24 (Note 5)	81112	1		
34	WASHER- thrust (clutch)	95298	1		
38	CLUTCH- "S"	A-70351-A	•		
3.5	PIN- Adjusting (see insert)	69254-1/	A 1		
37	SCREW- Adjusting				
	(fil hd 8-32 x 1) (See meert)	80220-2	1		
38	ROTOR & STARTER PAWL				
	(Solid state (Phalon)	A-94717-A	1		
	BOTOR & STARTER PAWL				
	(Point ignition) (Phelon)	A-69297-B	1		
	Includes				
39	KIT- Starter pawl (Note 4)	A-70265-C			
40	WASHER- Lock	83002	1		
4 f	NUT- Rolor 5/16-24	61117	1		
42	WASHER- Fiat	64065-1	1		
NOTE 1: Units with separate shield requires (ndox 57 acrows, All new mulfler caps A-06428 includes a shield welded to cap.					

- NOTE 2: For Solid State Ignilion out wire to 8 1/2".
- NOTE 3: Use A-33055 for service replacement.
- NOTE 4: Replacement slarter pawl kil., item #39 includes an oversized pin, peini, stamp or mark to identify oversized pin when installing. Oversize pin can be installed lightly only once. It oversize pin is removed, the entire rotor essembly must be replaced.
- NOTE 5: Retaining (ing 63972 required for oranisshafts without ihreaded cluich and.

SUPER 2 FIGURE 3

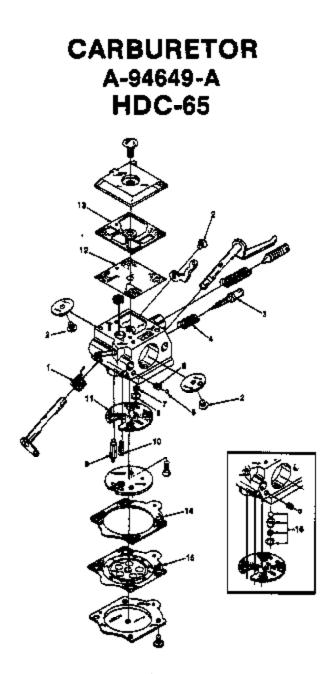


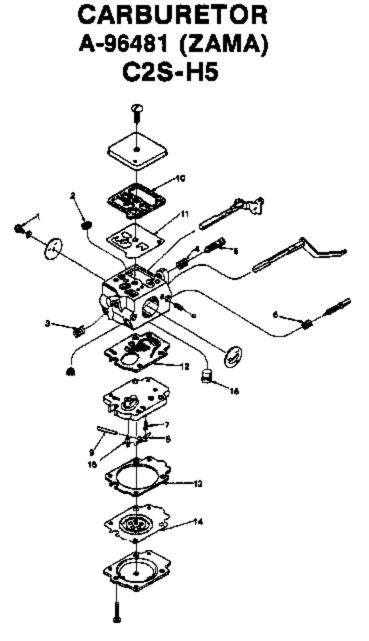
NC	DESCRIPTION	PART NO.	QTY.	NO.
1	PISTON & PIN	A-70224-A	٦	12
	Includes			13
2	PISTON RING	70205	1	14
з	RING- Proton pin retaining	66261	2	15
4	SEAL	94638	2	16
5	SPACER- Seal	69407	2	17
6	BEARING- Needle	12530	2	18
	BEARING - Needle (opt)	68513	2	1\$
7	WASHER- Thrust	69093-8	2	20
8	CRANKSHAFT (C/D Ignition)	A-98384	٦	21
	CRANKSHAFT (point ignition)	A-98385	1	22
	Includes			23
	NUT (Not shwon)	81112	1	
9	KEY- Magneto (see above)	68250	1	
10	CYLINDER & CRANKCASE (C/D)	A-95072	1	
	CYLINDER & CRANKCASE			
	(point ignition)	A-70228	1	
	(ncludes			
11	SCREW- Pan hd .			
	8-32 x 3/8	80571	3	
			*	

DESCRIPTION	PART NO.	QTY.
COVER- Oil pump	89224-1C	: 1
SPRING- Oil pump	692447	1
GASKET- Oil pump	89244-1	2
PLUNGER- Oil pump	A-12358-B	1
BODY- Oil pump	59343-1	1
BALL- Check valve	50051	1
SPRING- Check valve	86570	1
FITTING- Oil line	70204	2
FITTING- Tube	89833	2
LINE- Óil	70161	1
BOLT- Guide bar	89195	ſ
SCREW- Sem hex tid		
8-32 x 1	88044	4

.

SUPER 2





- 94056 Repair Kit (includes 1-15)
- 94701 Gasket/Diaphragm Kit (Includes 11-15)
- 93910-A Check valve repair kit (16)
- 93199 Circuit Plate- High altitude .029 not shown
- 1229 Valve- Inlet needle (9)

- 96484 96485
- Repair Kit (1-16) Disphragm/Gasket Kit (10-14)

ACCESSORIES

TOOLS

GASKET- Oli pump body (repeir) KIT- Repair (sprockel nose bar)	69596 A-70239-B	SILASTIC (crankcase sealing) PLIERS- Tru-Arc (sprocket relaining ring)	24823 17188
KIT- Spark arrestor (use with	A-69586-B	PULLER- Magneto rotor	A-24747-A
A-93836 muffler and A-89253-1 muffler) LINE- Fuel (10 ft. length)	70310-99	includes: BOLT- 5/16-18 ± 1 3/4 (1)	80288
LINE- OR (10 ft. length)	70309-99	NUT- Hex 5/18-18 (2)	81196
SAFE=T+TIP (standard)	A-70775-A	WRENCH- Spanner (cluich) Includes:	A-93791
includes: SCREW (Speciel)	93695	PIN- Clutch spanner	23717-A
GREASE- Multi-une		TOOL- Cerburster check veive installation	24972
(Sprocket beering - PT guide ber)	17193 94215-A		
CARRYING CABE STARTING ROPE- 250 jt. Heel #4	88648		

HOMELITE DIVISION OF TEXTRON INC. P.O. BOX 7047 14401 CAROWINDS BOULEVARD CHARLOTTE, N.C. 26217

HOMELITE TEXTRON

Homelite Division of Textron Inc.